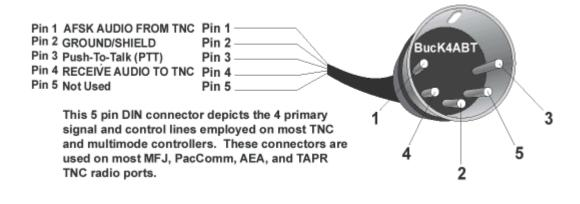
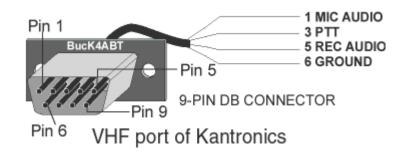
Packet Radio 101

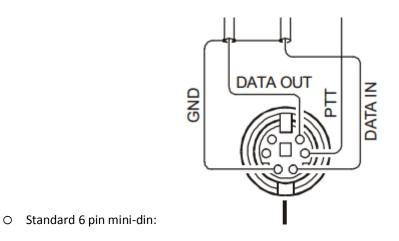
What and how to connect your radio to your computer

- There are 4 connections to connect your radio to a TNC or sound card interface.
 - Ground: this is for ptt and audio
 - PTT: This puts the radio into transmit mode
 - o Audio
 - Audio in or speaker: this is the audio coming from your radio for the TNC or sound card to decode
 - Audio out or mic audio: this is the audio coming from the TNC or sound card to your radio
- Once this is understood, connecting the radio to your computer is easy!
- Common wiring diagraims:
 - O TNC2 5 pin DIN:



• KPC DB9:

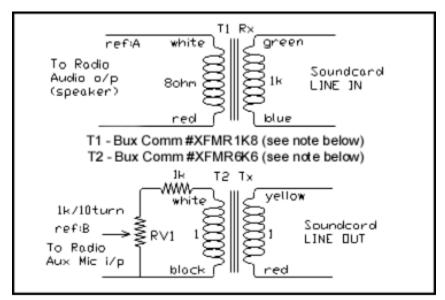




Now we wire up a TNC to radio: Tom, K5LZP's KAM XL to his FT-8800R

Sound Card design:

• Basic design courtesy of WM2U





Advanced sound card interface: Signalink USB